DNV-GL

ENERGY

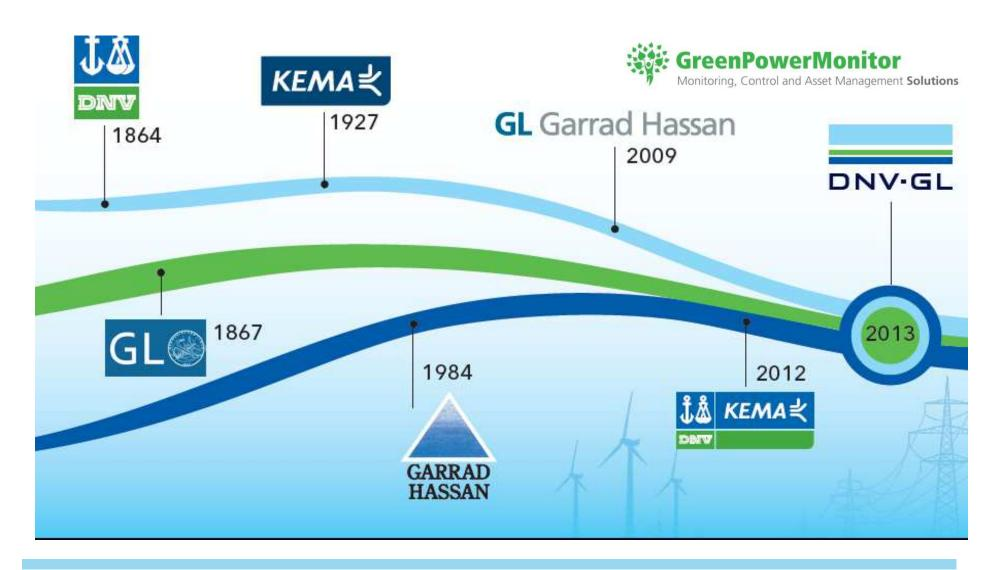
Quality of Components: Due Diligence and the Role of the Planning Phase

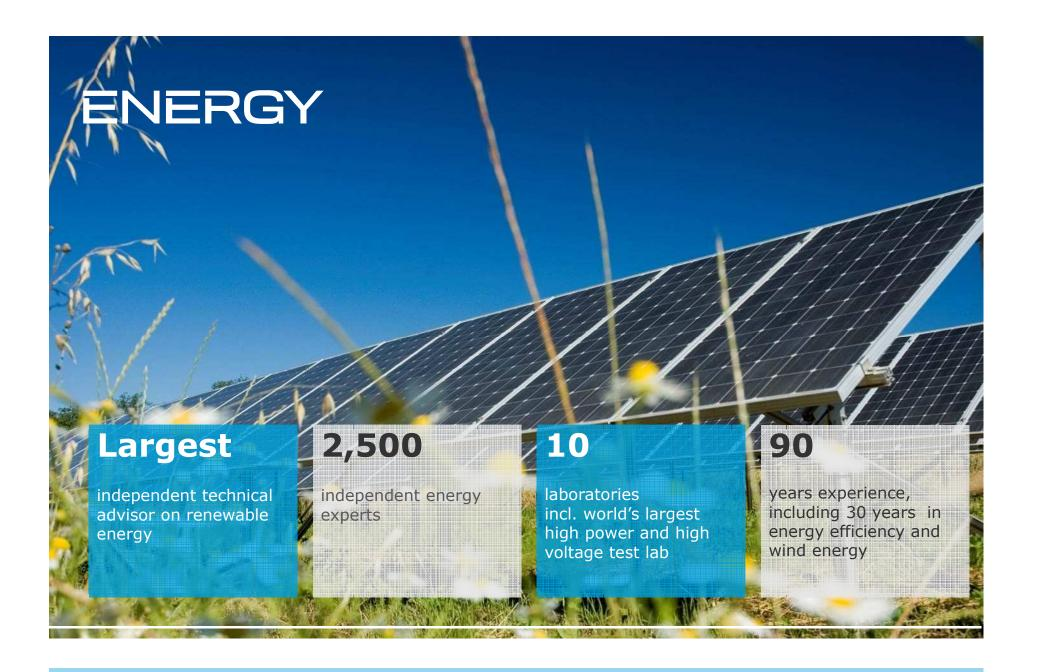
3 May 2018, Brussels

Daniel Barandalla

03 May 2018

DNV GL - More than 150 years of Experience in the Industry





DNV GL has a global Solar presence

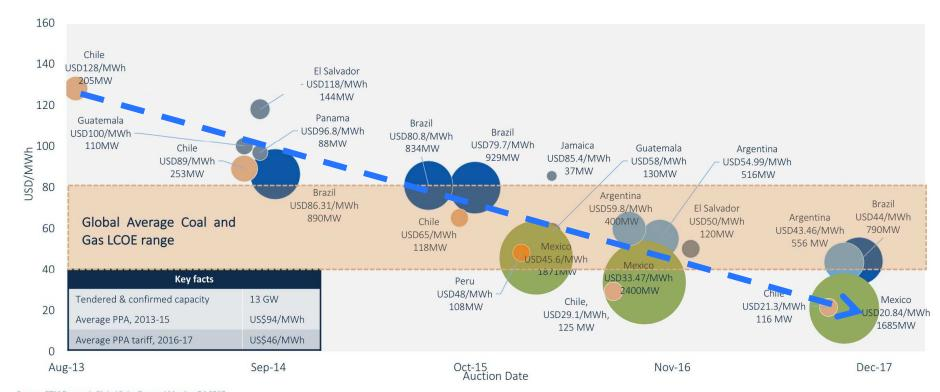
 Solar advisory services since 1993

 Full range of advisory services helping our customers to manage risk

- Global team of solar experts
- Leading solar financiers, developers and component manufacturers are customers



Global Market Context

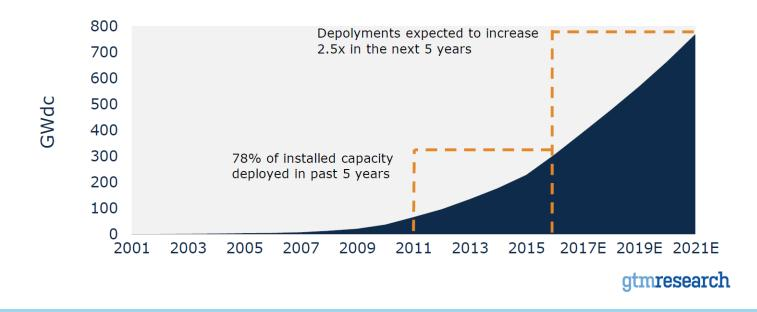


Source: GTM Research Global Solar Demand Monitor Q4 2017

SIGNIFICANT COST REDUCTION GLOBALLY

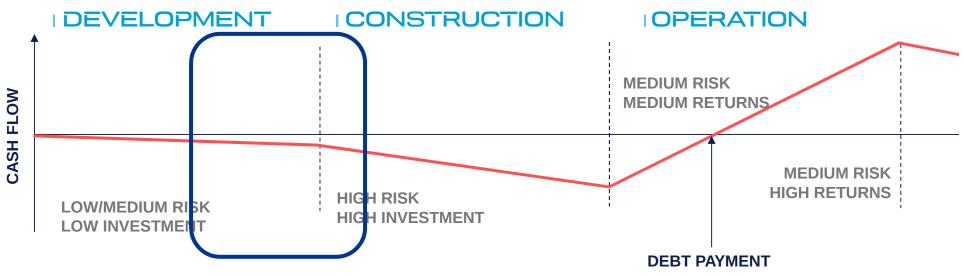
Global Market Context

- > 35% Growth in 2018 expected in Europe
- Increasing demand from Spain and the Netherlands, supporting the development of large-scale Projects
- Sustainable growth not dirven by FIT
- Non subsidised Projects to come online

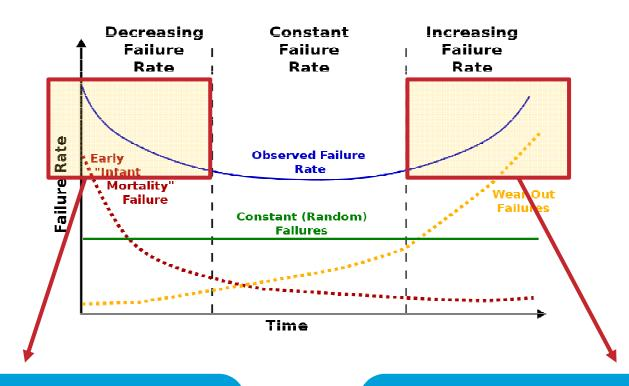


Project Risks at different Development Stages





Procurement Best Practices Designed to Reduce Project Risks



Statistical Batch Testing

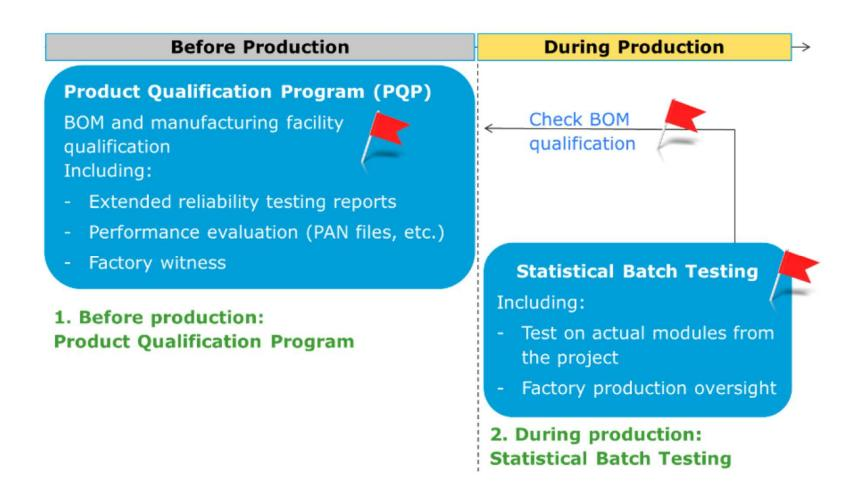
- = Serial Defect Screening
 - = IEC-compliance tests
- = Infant-mortality testing

Product Qualification Program

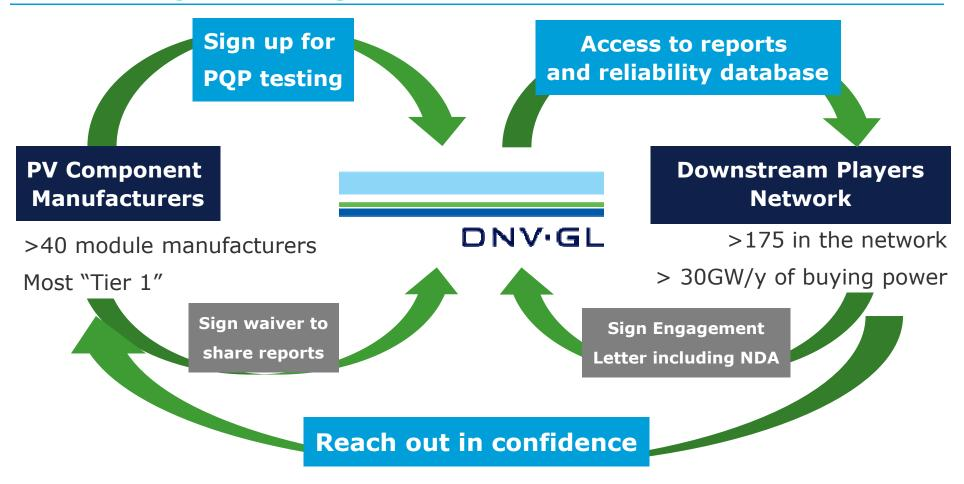
- = Extended reliability testing
 - = 2-4 times IEC durations
- = wear-out mechanisms testing

8 DNV GL © 03 May 2018 DNV·GL

Procurement Best Practices Designed to Reduce Project Risks



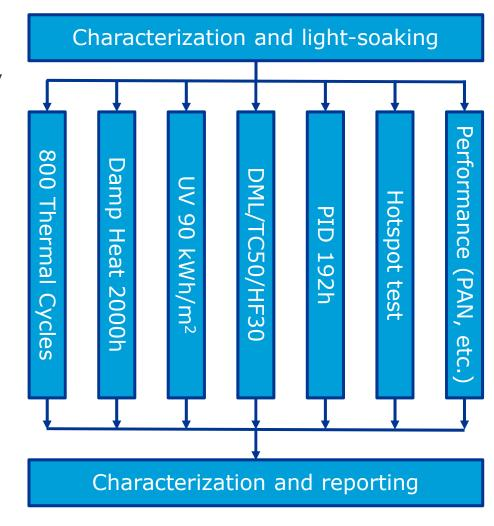
DNV GL PQP is building trust



- Several hundred reports available to DNV GL Downstream Partners
- World's largest reliability database of commercial PV products

DNV GL PV module PQP approach


- Tough testing scope (x2 x4 IEC)
- Designed by and for the community (including 175+ DNV GL Downstream Partners)
- Most Tier 1 manufacturers:
 - 70-75% of the Tier 1 list
 - 9 out of the 10 largest manufacturers
- Adapted to testing of most common failure modes:
 - ✓ Bifacial
 - ✓ PERC
 - √ High-Density Modules (shingle)
 - √ Glass-glass
 - √ Thin-film
 - **√** ...



Who are the PQP participants?

DNV GL PV Module Reliability Scorecard

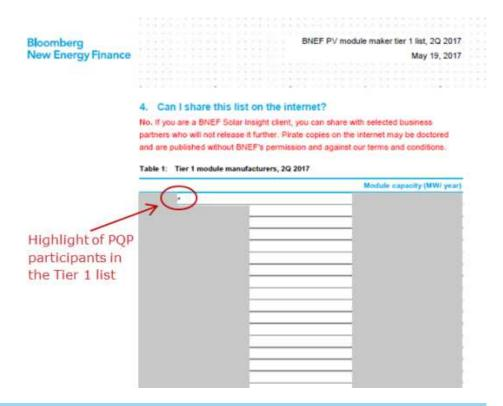
- Every year, thousands of downloads
- Top Performers allowed to use a DNV GL mark on their datasheets





Bloomberg (BNEF) Tier 1 list

 The manufacturer list the most widely used around the world for procurement decisions



2017 DNV GL PV Module Reliability Scorecard

- All results are from the DNV GL PQP
- **250+** data points
- **50+** different BOMs
- **10** different countries



Scorecard 2018 coming up Q2 2018

DNV-GL

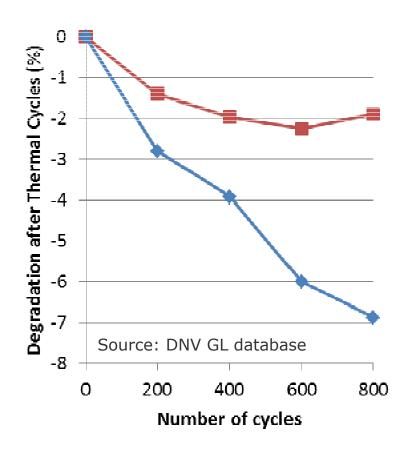
PV Module Reliability Scorecard Report 2017


Report contributors


Jenya Meydbray, VP Strategy & Business Development Frederic Dross, Head of Module Business



Key Finding 2 – Bill of Materials matters

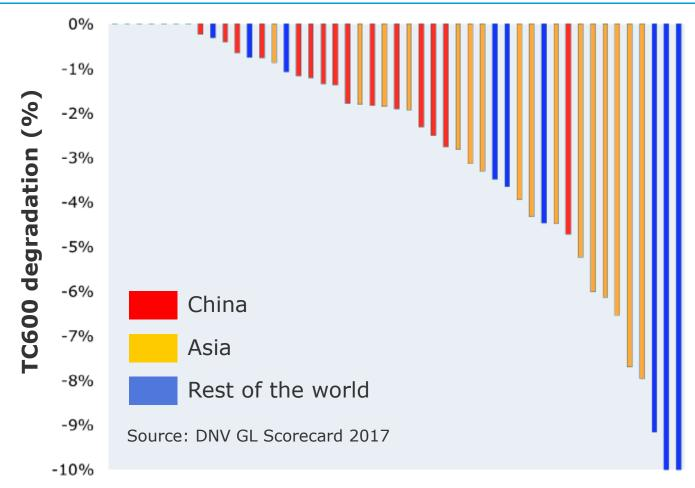






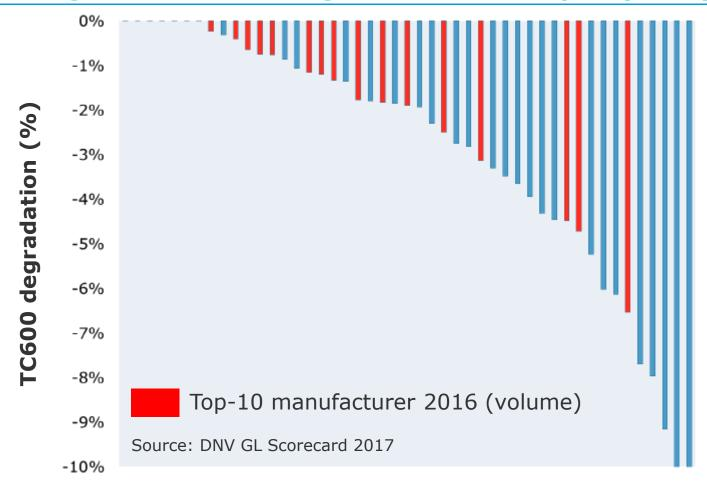
Different BOMs may result in different reliability testing

Key Finding 3 – Location is not a good proxy for quality



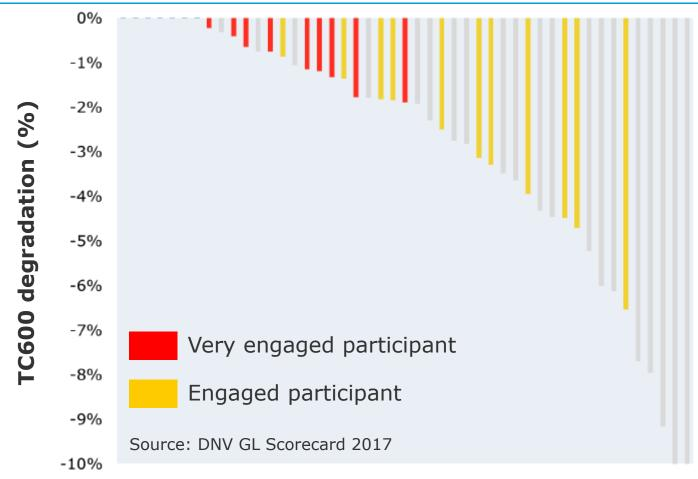
Some good and bad results in all regions of the world

Key Finding 4 – Manufacturing volume is not a proxy for quality



Big and small manufacturers show good and bad results

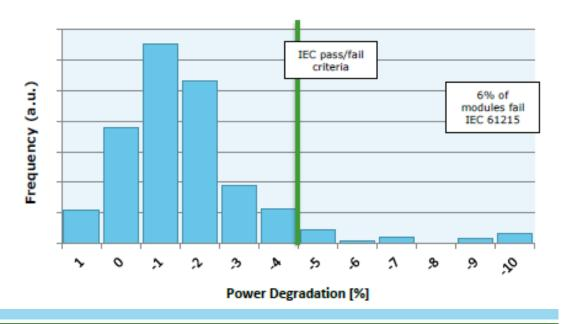
Key Finding 5 – Attention to quality matters



Reduce risks by choosing suppliers with 3rd party accelerated testing

Overall test statistics

Test	33 rd percentile	66 th percentile
TC 600 cycles	-3.0%	-5.9%
DML seq.	-0.9%	-3.4%
PID 600h	-1.1%	-5.6%
LID 40 kWh/m ²	-0.9%	-1.5%



Conclusions

■ The good news is that most modules perform very well under test, though even some "Tier 1" certified modules fail the baseline IEC 61215 tests in our lab

WHY? Because we randomly select module samples for testing

• The bad news is you can't pick winners based solely on "Tier 1" status, factory location or manufacturing capacity

WHY? Differentiator is the quality control criteria applied

Insist on 3rd party accelerated test reports

WHY? Today is not enough selecting certain product code

 Ensure the BoM proposed for your project is among the BoMs that performed well during the accelerated testing

WHY? In that sense you have added confidence on the module and BOM purchased

Conclusions

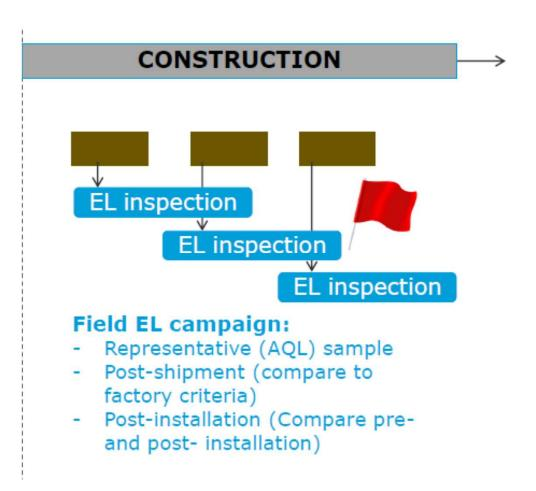
• Even with the rigor of a well defined product qualification approach, consider sample testing (e.g. statistical batch testing)

WHY? A small sample (e.g. < 0.1%) can be used to increase confidence that the entire batch meets design and quality requirements

Practical Implementation:

The DNV GL "Quality Option"


Best Practices Designed to Reduce Project Risks



PV Module Risks During Construction










PV Module Risks During Operation

















Daniel Barandalla

daniel.Barandalla@dnvgl.com

Senior Engineer, Solar PV

Barcelona

www.dnvgl.com

SAFER, SMARTER, GREENER

The trademarks DNV GL®, the Horizon Graphic and Det Norske Veritas® are the properties of companies in the Det Norske Veritas group. All rights reserved